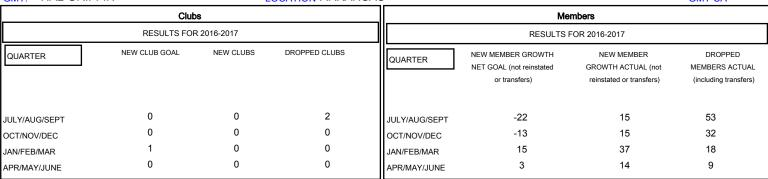


MONTHLY MEMBERSHIP PROGRESS REPORT

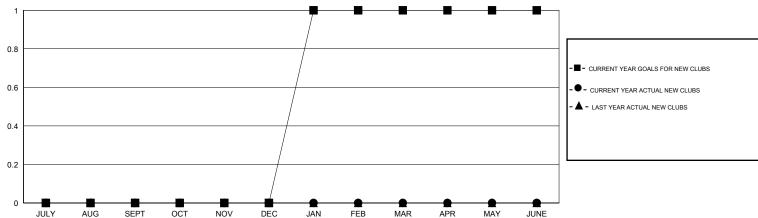
District 7 L

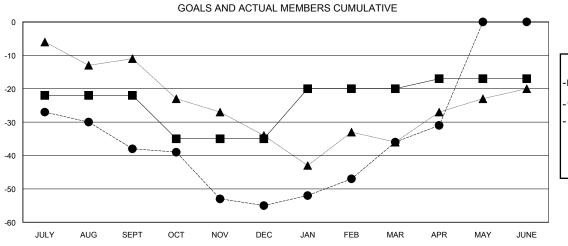
Results as of: 4/30/2017

GMT: HAL GRIFFIN LOCATION ARKANSAS GMT CA









MEMBERSHIP DATA

	-■- NEW MEMBER GROWTH NET GOAL
	- ● - NEW MEMBER GROWTH ACTUAL
-	- ▲ - LAST YEAR MEMBERSHIP ACTUAL

DROPPED CLUBS: 2	
DROPPED MEMBERS	
DECEASED	6
CLUB CANCELLED	0
OTHER	106
TOTAL	112

	21 CLUBS OF 32 ADDED 1 OR MORE NEW MEMBERS	GENDER DIST MALE FEMALE	TRIBUTION 520 (63.11%) 304 (36.89%)	
		TOTAL FAMILY UNIT	MEMBERS	118
ı	CLICK HERE FOR CUMULATIVE			

DUES

FAMILY MEMBERS PAYING HALF

61